

Howdo
We find
our way

Listening

 I can understand simple directions of how to walk somewhere.

Reading

 I can predict what a text is about from the title and pictures.

Speaking

 I can give simple directions using a map.

Writing

I can write about a place
 I like.

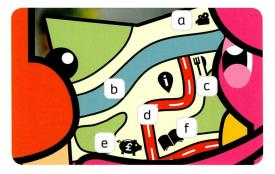




- Look at the picture and discuss.
- Who are these people?
- Where are they?
- What are they looking at?
- What do they want to do?
- Discuss the places with a friend.

movie theater park playground shopping mall grocery store train station

- How often do you go there?
- Who goes with you?
- How do you get there?
- What do you do there?
- Watch the video and match. What are the places on the map?



- street
- d
- bank
- 5 restaurant
- library

river

- movie theater 6

Vocabulary 1





Listen and repeat.



2

Listen and number.

2 Look at the words in Activity 1 and sort.

Places	Where things are	Things
	below	

Read and circle.

- 1 We live in the apartment above / cross Mrs. Garcia.
- 2 She's standing close to / building the sign.
- 3 I don't know where to go. I need to find a **sign** / **below**.
- 4 My favorite toy store is building / downtown.
- 5 The **building** / **beside** across from the bus station is a library.
- 6 There's a restaurant beside / cross her apartment.

Choose a city. Think of three buildings. Where are they?



The bus station in Milton City is beside the train station, on Franklin Square.

Pre-reading 1

- Look at the pictures, read the questions, and predict.
- Who are the important people and animals in the story? Are they good or bad?
- 2 Where are they?
- 3 What are they doing?
- 4 Why are they doing it?
- Read the text and mark your predictions in Activity 1 correct (/), incorrect (x), or don't know (?).

A big man with two large bags is walking into the train station. The mice quickly run between his legs. Then Pedro hears the woman shout! He looks back. She's on the floor, and the big man is talking to her and trying to help her get up.

Reading strategy

Use pictures to help you predict when you read a story.
Ask Who? Where? What? Why?

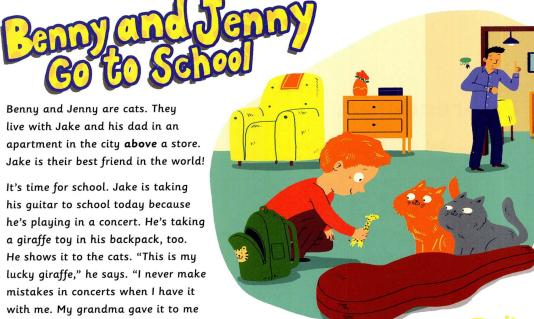


Reading 1

Read Benny and Jenny Go to School. Who is Jake? Where is he? What does he need for the school concert? Why?

Reading strategy

Use pictures to help you predict when you read a story.
Ask Who? Where? What? Why?





Benny picks up the giraffe in his mouth and Jenny looks at a map. Then the two cats run out of the apartment and down the stairs very quickly. "First, turn left," Jenny tells Benny.

They turn left outside the **building** and soon they come to the train station **downtown**.

They turn right. There's a big **square** in front of them. "Next, **cross** the **square**," says Jenny.

"Jake's school is across from us!"

They run into the school. Jenny sees Jake's backpack on the desk. "Look!" she says. "Here it is. Let's put the giraffe in it." Benny jumps onto the chair **beside** the backpack and puts the giraffe inside.



Later, Jake plays in the concert. He doesn't make any mistakes. Jake looks at his lucky giraffe and smiles to himself. Benny and Jenny smile, too!

- Read the story again and circle.
- 1 Jake is a boy / cat.
- 2 The cats like / don't like Jake.
- 3 Jake needs his guitar for a class / concert at school.
- **4** Jake doesn't take his **giraffe** / **guitar** to school.
- 5 The cats **get a bus / run** to school.

Discuss with

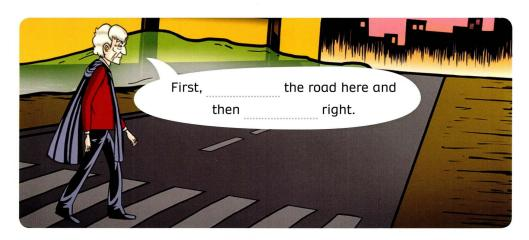


- 1 How do animals in the real world find their way?
- What do you sometimes forget to do? How can you help yourself to remember things?
- **3** Do you have a lucky toy or other lucky object? Describe it.

Grammar 1



Watch Part 1 of the story video and complete.



Read the grammar box and circle.

Grammar

X

Cross the street here.

Don't cross the street here.

Please **say** your name. Please **don't say** your name.

Turn left at the square. Don't turn left at the square.

- The sentences above are questions / instructions. 1
- People use please when they want / don't want to be polite.
- Read Benny and Jenny Go to School again. Find and circle Jenny's instructions to Benny.

Match the sentences to the pictures. Then circle.







- Cross / Don't cross the street now.
- Please ride / don't ride your bike here.
- 3 Brush / Don't brush your teeth.
- 4 Turn / Don't turn left for the party.
- 5 Please walk / don't walk on the grass.
- Swim / Don't swim in the ocean.



Speaking strategy

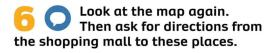
Speak towards the listener.

Listening and Speaking



Look at the map. Listen and find the way. Write letters from a to d in the correct boxes.

- playground
- 2 Lemon Tree Restaurant
- 3 bookstore
- 4 movie theater





bank

bus station

library

park

Excuse me. How can I get to the bus station from here?

First, turn left. Then look to your left. It's across from the Lemon Tree Restaurant.

Vocabulary 2



- 2 Listen and number.
- Look at the map and complete the instructions for the race. Use words from Activity 1.



First run ¹ the lake. Then run ² the mountain and ³ it again. Next, run ⁴ the street to the finish.

4	Where should these people go? Wri	te v	vord	ls from Ac	tivity 1.					
1	I want to see old things.	3		ant to loo						
2	We want to play badminton.	4	We	want to lo	ook at pic	tures.				
5 Imagine you can go to four of the places in Activity 1 this weekend. Write them in order, from your first choice to your last choice. Discuss your choices with a friend.										
I don't want to go to										
					ke playing					
P	re-reading 2			R	eading	strateg	У			
1 Che	Look at the headings from a beautiful Predict what the blog is about eck (\checkmark).		•		dings in a ct what it					
diff	erent kinds of vacation 🗌 a vacat	ion	in a	city 🗌	a place	in a city (
	day: the Dubai Mall	Saturday afternoon: Dubai Museum								
Th	Thursday morning: Dubai by boat Saturday morning: the Burj Khalifa									

Read this paragraph from the same blog.
Was your guess right?

FRIDAY: THE DUBAI MALL

I spent the Friday of my holiday at the Dubai Mall. There isn't anywhere like this at home! It has more than 1,200 shops, an ice rink, an aquarium, and some very big fountains.



Reading 2

Read My Weekend in Sydney, Australia. Look at the headings in the blog and predict what it is about.



Use headings in a text to predict what it's about.





After lunch, we climbed **up** onto Sydney Harbour **Bridge** and crossed the **harbour**. It was very noisy because they're repairing the bridge at the moment. However, it's an amazing walk with incredible views! When you look **down**, you can see the Opera House. After our walk, we went in the swimming pool below the bridge. It's the biggest swimming pool I've ever seen! It was lots of fun!

A WALK ON THE BRIDGE

DUGONGS AT THE AQUARIUM

On Sunday morning, we visited an aquarium because I'm learning about sealife at school this month. My favourite animals were the dugongs. People sometimes call them sea cows. They eat about 50kg of sea grass every day!





On Sunday afternoon we were at the Ship **Museum**. It's near the aquarium, and it's great! You can find out about Aboriginal boats. The Aborigines were the first people in Australia. You can walk around an old British ship, too. It was the first ship from Europe in this part of Australia. I really enjoyed walking around the ship!

■ Read the blog again. Circle T (true) or F (false).

- . Mia liked the art gallery. T F
- 2 There aren't a lot of concerts at Sydney Opera House. T F
- 3 Mia was on a bridge above the harbor. T F
- 4 Mia wasn't very happy at the swimming pool. T F
- **5** Mia liked the dugongs. **T F**
- 6 An Aborigine is a kind of boat. T F

5 🕡

How do you think Mia found her way around Sydney?




Grammar 2





Watch Part 2 of the story video. Read and circle.





- Kim and the Doctor are walking around London / New York today.
- 2 The Doctor sometimes / never travels in space and time in the TARDIS.
- 3 Kim is looking for a **good** / **bad** alien at the moment. Its name is the Smogator.
- 2 Look at the grammar box and read.
- Read My weekend in Sydney,
 Australia again and complete.
- 1 People in concerts there every evening.
- 2 They the bridge at the moment.
- 3 I about sealife at school this month.
- 4 People sometimes them sea cows.

Grammar

Where **does** the Doctor **live?**He **lives** in the blue box.

Does he **often come** to London? Yes, he **does**.

He doesn't visit London every day.

He and Kim **sometimes travel** in space and time.

What are you doing here?

I'm walking around the city.

Are you **looking** for aliens **today**? Yes, I am.

Kim isn't running at the moment. She's walking.

Look and read. Then make two lists in your notebooks.

Mu routines

I go to Grandma's house every weekend. I don't cycle to school every day.

00000000000 Things I'm doing now

I'm sitting on a chair. I'm not talking.



Look and read. Then ask and answer with a friend.

What language / you / speak ? (usually, at the moment)

What language do you usually speak?

What language are you speaking at the moment?

- What / you / do ? (on Saturdays, now)
- What book(s) / you / read ? (usually, this week)
- Where / you / sit in class ? (every day, at the moment)

Speaking





How is today different from other Sundays? Look, point, and say.

She's riding a scooter today, but she usually rides a bike.

Today



Other Sundays









Watch Part 3 of the story video. Where does Kim see the Smogator?

Writing

- Look at the brochure quickly. Does it answer these questions?
- What kind of place is it?
- 2 How do you get there?
- 3 What can you do there?

Read the brochure again and check your answers.



COMETO

RIPTON SPORTS CENTER

You can do 32 different sports at this fantastic sports center!

Outside the building, you can play hockey, soccer, rugby, and tennis. Inside, there's a big room for gymnastics and an amazing swimming pool. There are rooms for judo, dance, and basketball, too.

Do you want to stay in shape and make new friends?

Then find out about our excellent classes.

You can do them after school and on weekends. After your class, come to the restaurant for some

food and drink with your friends.

And don't forget the store. It has lots of great sports clothes.

Where is it?

Trent Road, Ripton. From the train station, go along Long Road, and turn left opposite the theater.



Read the brochure again. Find and circle the different words for very good.

Find or draw pictures of a recreation center. Then go to the Workbook to do the writing activity.



Writing strategy

Use different words for very good: amazing, fantastic, great, awesome.

Now I Know

How do we find our way? Look back through Unit 1 and make a list.



We find our way using			
maps,	,,	,	

Choose a project.



Make a presentation about your neighborhood or city.

- Work with some friends.
- Read your friends' brochures from Activity 4.
- Together, choose your favorite places in your area.
- 4 Plan a presentation about them.
- 5 Give your presentation to the class.



Make a travel blog about a day in a city in another country.

- Find out about places in the city.
- Decide which places to visit.
- Find or draw pictures of the places.
- Write a travel blog about a day there.
- Show your blog to the class.

Read and circle for yourself.

or

I can understand simple directions of how to walk somewhere.







I can predict what a text is about from I can write about a place I like. the title and pictures.







I can give simple directions using a map.











